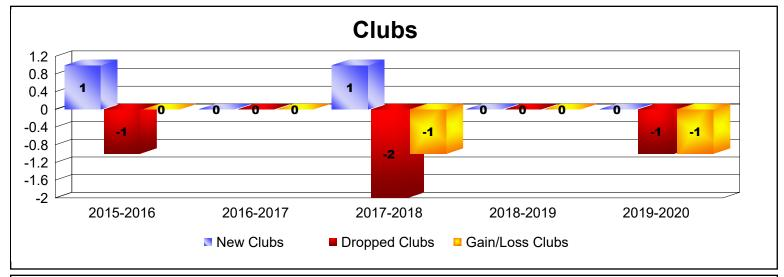
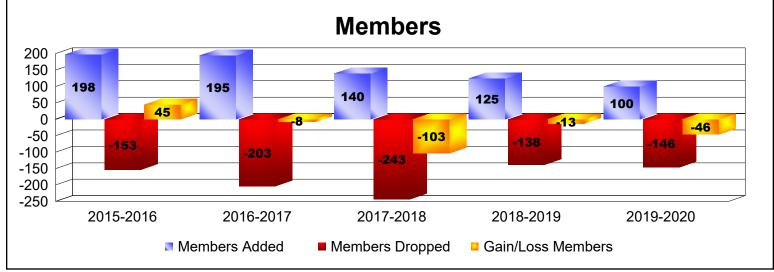
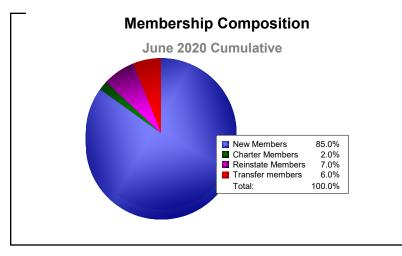
District 25 C

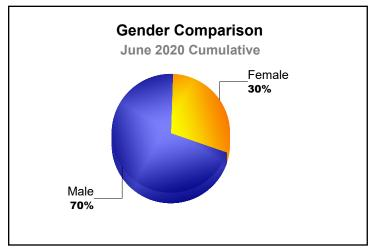
As of June 2020 Cumulative

Year	New Clubs	Dropped Clubs	Gain/ Loss Clubs	New Members	Charter Members	Reinstate Members	Transfer Members	Total Member Added	Total Members Dropped	Gain/ Loss Members
2015-2016	1	-1	0	142	44	11	1	198	-153	45
2016-2017	0	0	0	179	3	6	7	195	-203	-8
2017-2018	1	-2	-1	98	24	11	7	140	-243	-103
2018-2019	0	0	0	114	0	6	5	125	-138	-13
2019-2020	0	-1	-1	85	2	7	6	100	-146	-46
Average	0	-1	0	124	15	8	5	152	-177	-25









MBR0065 Page 1 of 1 7/7/2020 3:39:11AM